

# TYRES DESIGNED FOR YOUR UNIQUE BUSINESS NEEDS



Light Commercial Vehicle
Tyre Range Catalogue



## LCV APPLICATIONS

### TUBE-TYPE RANGE



PERISHABLES/LIVE STOCK



E-COMMERCE & LOGISTICS



CONSTRUCTION



MARKET LOAD



ODC APPLICATION



PASSENGER CARRIER

### TUBELESS RANGE



PASSENGER CARRIER



GOODS CARRIER







# JETR MILES (BIAS)

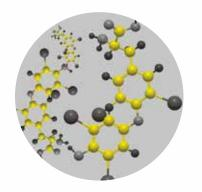
### **Front Tyre**







#### ► FEATURES & BENEFITS



Longer tyre life with cooler running tread compound



Multiple retreads with unique casing design

- ► SIZES AVAILABLE
- » 7.00-15 (10 PR)
- » 7.50-16 (16 PR)
- » 7.00-16 (14 PR)
- » 8.25-16 (16 PR)

#### Front - Radial



**JETWAY JUH5** 

#### Rear - Bias



JET XTRA XLM







# JETWAY JUH5 (RADIAL)

## **Front Tyre**








#### ► FEATURES & BENEFITS



Higher tyre life with unique tread design



Multiple retreads with high strength belt package (Lower Buzz-outs)

- ► SIZES AVAILABLE » 7.50R16 (16 PR)
- » 8.25R16 (16 PR)

#### Front - Bias



**JET R MILES** 

#### Rear - Radial



JETSTEEL JDH5







## JETSTEEL JDH5 (RADIAL)

### **Rear Tyre**

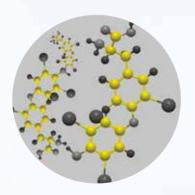




#### ► FEATURES & BENEFITS



Low heat generation enables cooler running and hence higher tyre life



Lower buzz-outs with new tread compound which leads to multiple retreads

- ► SIZES AVAILABLE » 7.50R16 (16 PR)
- » 8.25R16 (16 PR)

#### Front - Radial



**JETWAY JUH5** 

#### Rear - Bias



JET XTRA XLM







# JETXTRA XLIM (BIAS)

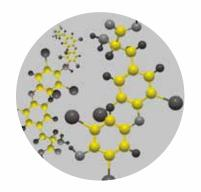
### **Rear Tyre**







#### **FEATURES & BENEFITS**



Enhanced tyre life with advanced tread compound



High Load carrying capacity with Strong casing and bead design

- ► SIZES AVAILABLE
- » 7.00-15 (12 PR)
- » 7.50-16 (16 PR)
- » 7.00-16 (14 PR)
- » 8.25-16 (16 PR)

#### ► Front - Bias



**JET R MILES** 

#### ► Rear - Radial



**JETSTEEL JDH5** 







## JETR MILES (BIAS)

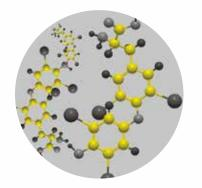
### **Front Tyre**







#### ► FEATURES & BENEFITS



Longer tyre life with cooler running tread compound



Multiple retreads with unique casing design

- ► SIZES AVAILABLE
- » 7.00-15 (10 PR)
- » 7.00-16 (14 PR)
- » 7.50-16 (16 PR)
- » 8.25-16 (16 PR)

#### Front - Radial



**JETWAY JUH5** 

► Front - Alternate Fitment Bias



**JET R XTRA MILES** 

► Rear - Bias



JET XTRA XLM







# JETWAY JUH5 (RADIAL)

### **Front Tyre**








#### **FEATURES & BENEFITS**



Higher tyre life with unique tread design



Multiple retreads with high strength belt package (Lower Buzz-outs)

- ► SIZES AVAILABLE
- » 7.50R16 (16 PR)
- » 8.25R16 (16 PR)

#### ► Front - Bias



**JET R MILES** 

Front - Alternate Fitment Bias



**JET R XTRA MILES** 

Rear - Radial



JETSTEEL JDH5








# JET R XTRA MILES (BIAS)

### **Front Tyre**







#### **FEATURES & BENEFITS**



Premium tyre mileage with high tread depth



Excellent Retreadability with unique tread design for smooth wear

- **SIZES AVAILABLE**
- » 8.25-16 (16 PR)
- ► Front Bias



**JET R MILES** 

Front - Radial



**JETWAY JUH5** 

► Rear - Bias



JET XTRA XLM







# JETXTRA XLIM (BIAS)

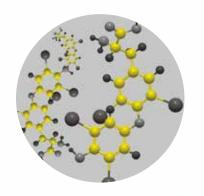
### **Rear Tyre**







#### **FEATURES & BENEFITS**



Enhanced tyre life with advanced tread compound



High Load carrying capacity with Strong casing and bead design

- ► SIZES AVAILABLE
- » 7.00-15 (12 PR)
- » 7.00-16 (14 PR)
- » 7.50-16 (16 PR)
- » 8.25-16 (16 PR)

► Front - Bias



**JET R MILES** 

► Front - Alternate Fitment Bias



**JET R XTRA MILES** 

Rear - Radial



JETSTEEL JDH5







# JETSTEEL JDH5 (RADIAL)

### **Rear Tyre**

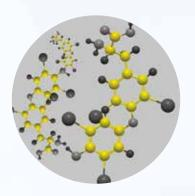




#### ► FEATURES & BENEFITS



Low heat generation enables cooler running and hence higher tyre life



Lower buzz-outs with new tread compound which leads to multiple retreads

- ► SIZES AVAILABLE » 7.50R16 (16 PR)
- » 8.25R16 (16 PR)

#### Front - Radial



JETWAY JUH5

#### Rear - Bias



JET XTRA XLM







# JETR MILES (BIAS)

**Front Tyre** 








#### ► FEATURES & BENEFITS



Higher tyre life with unique tread design



Multiple retreads with high strength belt package (Lower Buzz-outs)

- ► SIZES AVAILABLE
- » 7.00-15 (10 PR)
- » 7.00-16 (14 PR)
- » 7.50-16 (16 PR)
- » 8.25-16 (16 PR)

#### ▶ Rear - Bias



JET XTRA LOAD







# JET XTRA LOAD (BIAS)

**Rear Tyre** 







Spec Sheet

#### ► FEATURES & BENEFITS



High Load carrying capacity with heavy duty nylon casing



Smooth and even tread wear with wider tread for better load distribution

- ► SIZES AVAILABLE
  - » 7.50-16 (18 PR)
- » 8.25-16 (18 PR)

#### Front - Bias



**JET R MILES** 

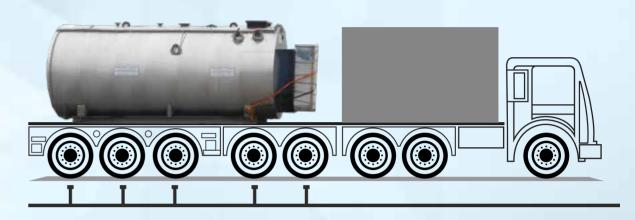






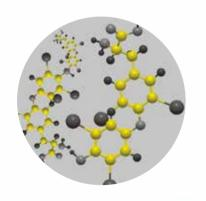
# FLEET KING (BIAS)

**Trailer Axle** 






#### ► FEATURES & BENEFITS



Deep tread rubber with unique compound



Extra long life

- ► SIZES AVAILABLE » 7.50-15 (12 PR) » 8.25-15 (18 PR)
- ► Trailer Radial









# JETWAY JUL3 (RADIAL)

### **Trailer Axle**






#### ► FEATURES & BENEFITS



Higher tyre life with unique tread design



Multiple retreads with high strength belt package (lower Buzz-outs)

► SIZES AVAILABLE » 215/75R17.5 (14 PR)

#### ► Trailer - Bias



**FLEET KING** 








## JET R MILES (BIAS)

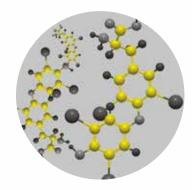
**All Wheel** 







#### ► FEATURES & BENEFITS



Longer tyre life with cooler running tread compound



Multiple retreads with unique casing design

- ► SIZES AVAILABLE » 7.50-16 (16 PR) » 8.25-16 (16 PR)

► All Wheel Fitment - Radial



**JETWAY JUH5** 

► Alternate All Wheel **Fitment - Bias** 



JET R XTRA MILES








# JETWAY JUH5 (RADIAL)

**All Wheel** 








#### ► FEATURES & BENEFITS



Higher tyre life with unique tread design



Multiple retreads with high strength belt package (Lower Buzz-outs)

- ► SIZES AVAILABLE
  - » 7.50R16 (16 PR)
- » 8.25R16 (16 PR)

► All Wheel Fitment - Bias



**JET R MILES** 

► Alternate All Wheel Fitment - Bias



**JET R XTRA MILES** 









# JET R XTRA MILES (BIAS)

**All Wheel** 







#### ► FEATURES & BENEFITS



Premium tyre mileage with high tread depth



Excellent Retreadability with unique tread design for smooth wear

- ► SIZES AVAILABLE » 8.25-16 (16 PR)
- ► All Wheel Fitment Bias



**JET R MILES** 

► All Wheel Fitment - Radial



**JETWAY JUH5** 







# JETWAY JUH5 (RADIAL)

**All Wheel** 






#### FEATURES & BENEFITS



Higher tyre life with unique tread design



Multiple retreads with high strength belt package (Lower Buzz-outs)

➤ **SIZES AVAILABLE** » 235/75R17.5 (16 PR) TL








# JETWAY JUH5 (RADIAL)

### **Front Tyre**








#### ► FEATURES & BENEFITS



Higher tyre life with unique tread design



Multiple retreads with high strength belt package (Lower Buzz-outs)

- ► SIZES AVAILABLE » 235/75R17.5 (16 PR) TL
- Rear- Radial



JETWAY JDH5







# JETSTEEL JDH5 (RADIAL)

**Rear Tyre** 

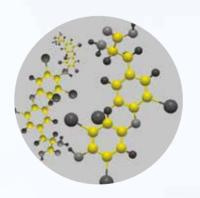




#### ► FEATURES & BENEFITS



Low heat generation enables cooler running and hence higher tyre life



Lower buzz-outs with new tread compound which leads to multiple retreads

► SIZES AVAILABLE » 235/75R17.5 (16 PR) TL

#### Front - Radial



**JETWAY JUH5** 





